

Forward Curved Centrifugal Wheels

Strip Wheel Design – Single Inlet

3.75 inch (95 mm) Diameter

Beckett Air's special strip wheel blade angle and curvature deliver maximum air at peak efficiency and our precision assembly process assures high concentricity and almost perfect balance.

Our unique ring assembly makes this wheel the most rigidly constructed strip wheel in the industry.

Strip wheels are manufactured at our Ohio facility and are available in several other diameters and widths.



Specifications

Configuration Number	Dia. "D"		Width "W"		No. of Blades	Blade-to-Blade I.D. "K"		App. Wt. Steel		App. Wt. Aluminum		Max
Number	in.	mm	in.	mm	Diades	in.	mm	Lbs.	kg	Lbs.	kg	RPIN
V375-104S	3.75	95	1.04	26	- 28	3.01	76	0.21	0.10	0.12	0.05	7000
V375-150S			1.5	38				0.24	0.11	0.12	0.05	6000
V375-188S			1.88	48				0.29	0.13	0.14	0.06	5000
V375-203S			2.03	52				0.29	0.13	0.14	0.06	5000
V375-242S			2.42	61	21			0.32	0.15	0.15	0.07	4500
V375-291S			2.91	74				0.36	0.16	0.17	0.08	4000

Maximum RPM is based on stationary installations and ambient operating temperatures. Please contact Beckett Air for information regarding applications outside these parameters.

Options

Rotation ¹	Wheel N	Secondary Coatings ³		Hub s "B"⁴	Hub Material	Other ^{5,6}		
			Coatings	In.	mm			
	Aluminum	Standard Option						
	Aluminized Steel	Standard Option				Aluminum,		
	Galvanized Steel Standard Option		Paint,	1/4,	6.4,	Nickel-Plated Steel.		
CW, CCW	Galvalume	Custom Option	E-coating,	5/16, 3/8, 1/2	7.9, 9.5, 12.7	Plain Steel, Stainless Steel, Zing Distant	Housings, Balancing	
000	Galvanneal	Custom Option	Nickel Plating					
	Plain Steel Custom Option					Zinc-Plated		
	Stainless Steel	Custom Option						

Notes

1 Rotation is defined by note on dimensional reference drawings.

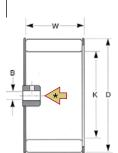
2 Materials listed as Standard Option are most commonly used in Key Rivet wheels but other materials listed as Custom Option are available.

3 Secondary coatings are applied to fully assembled wheel.

4 Standard hub has one set screw. Hubs with two screws and/or metric bore sizes are also available.

5 For quoting purposes, Beckett Air will quote a standard housing for the wheel that is selected if required. Customers can also submit a specific engineered design for a final quotation.

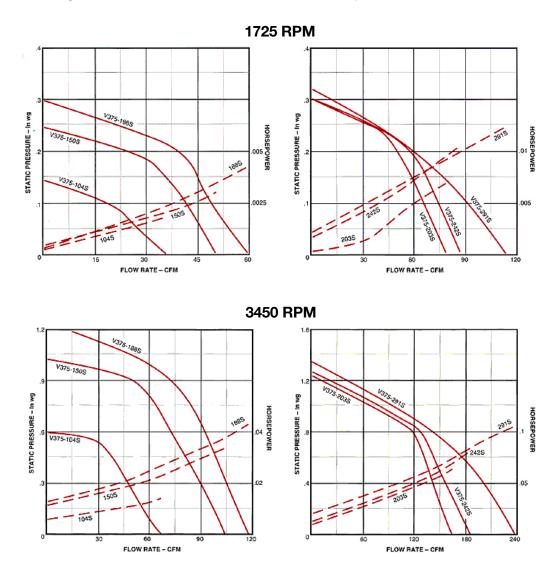
6 Rotating static balance to .040 ounce-inch (standard). Dynamic (two plane) balance and/or reduced static balance tolerances (optional).



*Rotation for single-inlet blower wheels is determined by viewing the open end (inlet side).

Airflow Characteristics

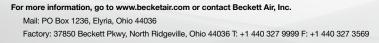
Performance charts below are for reference only. Actual airflow, static pressure and horsepower characteristics are dependent on application, motor used, inlet/outlet dimensions and other factors. Beckett Air can provide samples of wheels or perform testing on blower wheels as installed to confirm actual performance characteristics.



Typical Applications

HVAC	Household Appliances	Commercial Food Preparation	Electronics Cooling	Commercial Applications	Transportation Cooling/Heating
Central Heating	Water Heaters	Warming Cabinets	Server Enclosures	Air Doors / Curtains	Train
Air Conditioning	Bathroom Ventilation	Convection Ovens	Medical Devices	Clean Technology	Bus
Fan Coils	Range Hoods	Combi Ovens	Business Machines	Process Cooling	Truck
Exhaust Fans		Counter Top Ovens		De-Dusting Systems	Off Road
Hearth Products		Induction Cooktops		Elevator Exhaust Fan	Auto Vent & Heater
Convection Heaters		Ventilation Systems		Motor Cooling	
Radiant Heaters					

All data listed in this informational sheet is subject to change without notice.





Ref. SW375S (12/2020)