

Forward Curved Centrifugal Wheels

Strip Wheel Design – Double Inlet

6.25 inch (159 mm) Diameter

Beckett Air's special strip wheel blade angle and curvature deliver maximum air at peak efficiency and our precision assembly process assures high concentricity and almost perfect balance.

Our unique ring assembly makes this wheel the most rigidly constructed strip wheel in the industry.

Strip wheels are manufactured at our Ohio facility and are available in several other diameters and widths.



Specifications

Configuration Number	Dia. "D"		Width "W"		No. of Blades	Blade-to-Blade I.D. "K"		App. Wt. Steel		App. Wt. Aluminum		Max
Number	in.	mm	in.	mm	Diades	in.	mm	Lbs.	kg	Lbs.	kg	REIVI
V625-410D	6.25	159	4.10	104	36	5.3	135	1.17	0.53	0.59	0.27	2800
V625-484D			4.84	123				1.33	0.60	0.65	0.29	2600
V625-582D			5.82	148				1.41	0.64	0.69	0.31	2400
V625-626D			6.26	159				1.43	0.65	0.71	0.32	2200
V625-688D			6.88	175				1.49	0.68	0.73	0.33	2200
V625-800D			8.00	203				1.67	0.76	0.79	0.36	2000

Maximum RPM is based on stationary installations and ambient operating temperatures. Please contact Beckett Air for information regarding applications outside these parameters.

Options

Rotation ¹	Wheel N	Secondary Coatings ³		Hub s "B" ⁴	Hub Material	Other ^{5,6,7}		
			Coatings	In.	mm	Aluminum,		
	Aluminum	Standard Option				Aluminum		
	Aluminized Steel	Standard Option]					
	Galvanized Steel Standard Optic		Paint,	1/4,	6.4,	Nickel-Plated Steel.	Housings,	
CW, CCW	Galvalume	Custom Option	E-coating, Nickel Plating	5/16, 3/8, 1/2	7.9, 9.5, 12.7	Stainless Steel,	Asymmetrical Wheels, Balancing	
0011	Galvanneal	Custom Option						
	Plain Steel Custom Option					Zinc-Plated	Ĵ	
	Stainless Steel	Custom Option						

Notes

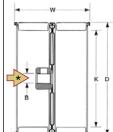
3 Secondary coatings are applied to fully assembled wheel.

5 For quoting purposes, Beckett Air will quote a standard housing for the wheel that is selected if required. Customers can also submit a specific engineered design for a final quotation.

6 Asymmetrical Double Inlet Wheels: Double Inlet Wheels shown are made up with two wheels of the same width (for example, two single 2.5 inch wheels are combined to make one 5.0 inch double inlet wheel). Customer can also select two wheels with dissimilar widths (for example, one 2.0 inch and one 3.0 inch combined to make one double inlet 5 inch wheel).

7 Rotating static balance to .040 ounce-inch (standard). Dynamic (two plane) balance and/or reduced static balance tolerances (optional).

Dimensional Reference



*Rotation for double inlet blower whees is determined by viewing the hub side.

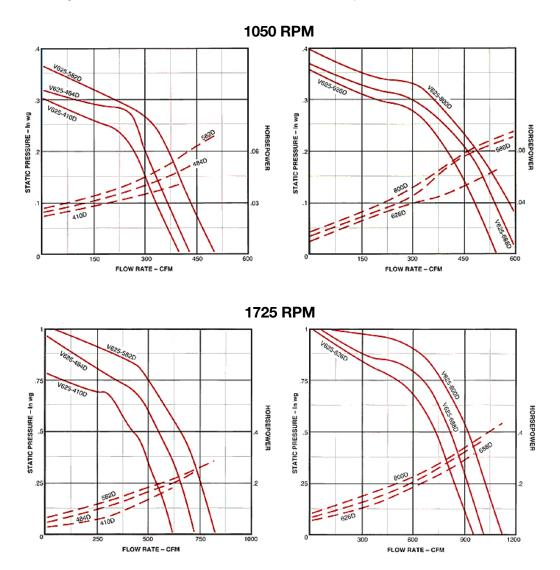
¹ Rotation is defined by note on dimensional reference drawings.

² Materials listed as Standard Option are most commonly used in Key Rivet wheels but other materials listed as Custom Option are available.

⁴ Standard hub has one set screw. Hubs with two screws and/or metric bore sizes are also available.

Airflow Characteristics

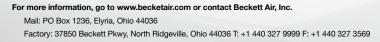
Performance charts below are for reference only. Actual airflow, static pressure and horsepower characteristics are dependent on application, motor used, inlet/outlet dimensions and other factors. Beckett Air can provide samples of wheels or perform testing on blower wheels as installed to confirm actual performance characteristics.



Typical Applications

HVAC	Household Appliances	Commercial Food Preparation	Electronics Cooling	Commercial Applications	Transportation Cooling/Heating
Central Heating	Water Heaters	Warming Cabinets	Server Enclosures	Air Doors/Curtains	Train
Air Conditioning	Bathroom Ventilation	Convection Ovens	Medical Devices	Clean Technology	Bus
Fan Coils	Range Hoods	Combi Ovens	Business Machines	Process Cooling	Truck
Exhaust Fans		Counter Top Ovens		De-Dusting Systems	Off Road
Hearth Products		Induction Cooktops		Elevator Exhaust Fan	Auto Vent & Heater
Convection Heaters		Ventilation Systems		Motor Cooling	
Radiant Heaters					

All data listed in this informational sheet is subject to change without notice.





Ref. SW625D (12/2020)